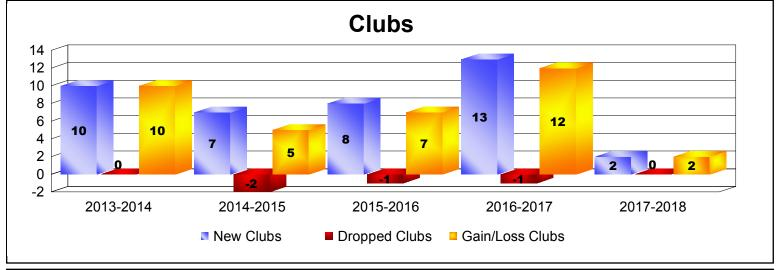
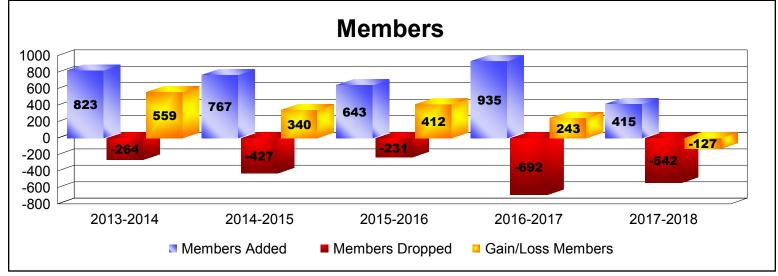
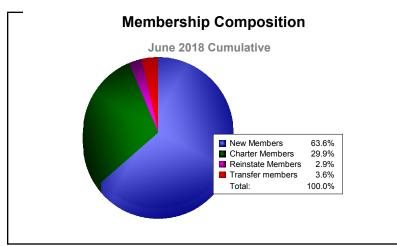
District 385

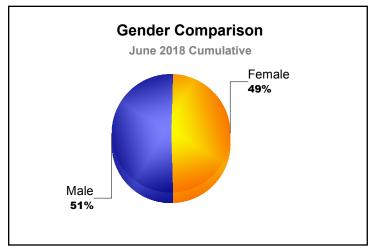
As of June 2018 Cumulative

Year	New Clubs	Dropped Clubs	Gain/ Loss Clubs	New Members	Charter Members	Reinstate Members	Transfer Members	Total Member Added	Total Members Dropped	Gain/ Loss Members
2013-2014	10	0	10	472	319	16	16	823	-264	559
2014-2015	7	-2	5	464	284	7	12	767	-427	340
2015-2016	8	-1	7	361	253	13	16	643	-231	412
2016-2017	13	-1	12	468	429	20	18	935	-692	243
2017-2018	2	0	2	264	124	12	15	415	-542	-127
Average	8	-1	7	406	282	14	15	717	-431	285









MBR0065 Page 1 of 1 8/27/2018 9:24:42AM